# SPECIFICATION SHEET

# Series PRV-2 Water Pressure Reducing Valves\*

# Sizes: 1<sup>1</sup>/<sub>4</sub>" – 2" (32 – 50mm)

Series PRV-2 Water Pressure Reducing Valves are designed to reduce incoming water pressure to a sensible level to protect plumbing system components and reduce water consumption. This series is suitable for water supply pressures up to 300psi (21 bar) and may be adjusted from 25 - 75psi (172 - 517 kPa). The standard setting is 50psi (345 kPa). All parts are quickly and easily serviceable without removing the valve from the line. The standard bypass feature permits the flow of water back through the valve into the main when pressures, due to thermal expansion on the outlet side of the valve, exceed the pressure in the main supply.

#### **Features**

- Bronze cage
- Double union inlet & outlet connections
- Integral stainless steel strainer
- Thermoplastic seat
- · Bronze body construction
- Serviceable in line
- Bypass feature controls thermal expansion pressure\*\*
- · Sealed spring cage on all models for waterworks pit installations

#### Models

PRV-2	NPT threaded female inlet x NPT female outlet
PRV-2-U	NPT threaded union inlet x NPT female outlet
PRV-2-DU	Double Union – NPT threaded union female inlet and outlet

#### **Specifications**

A Water Pressure Reducing Valve and strainer shall be installed on the water service pipe near its entrance to the building where supply main pressure exceeds 60psi (413 kPa) to reduce it to 50psi (345 kPa) or lower. Provision shall be made to permit the bypass flow of water back through the valve into the main when pressures, due to thermal expansion on the outlet side of the valve, exceed the pressure in the main supply. Water pressure reducing valves with built-in bypass check valves and integral strainer will be acceptable. Approved valves shall comply with ASSE 1003, CSA B356 and IAPMO. Valve shall be a FEBCO Company Series PRV-2.

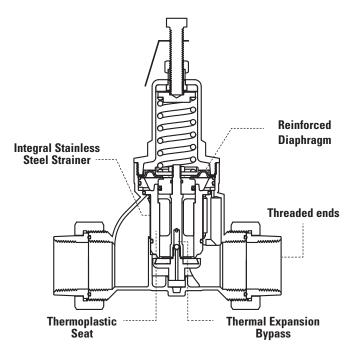
- \* A water saving test program concluded that reducing the supply pressure from 80 – 50psi (551 – 346 kPa) resulted in a water savings of 30%.
- \*\* Note: The bypass feature will not prevent the pressure relief valve from opening on the hot water supply system with pressure above 150psi (10.3 bar).

Job Name	Contractor
Job Location	Approval
Engineer	Contractor's P.O. No
Approval	Representative

FEBCO product specifications in U.S. customary units and metric are approximate and are provided for reference only. For precise measurements, please contact FEBCO Technical Service. FEBCO reserves the right to change or modify product design, construction, specifications, or materials without prior notice and without incurring any obligation to make such changes and modifications on FEBCO products previously or subsequently sold.



Series PRV-2-DU - 2" (50mm) size shown





ES-F-PRV-2-L

#### **Materials**

Body:	Bronze
Seat:	Thermoplastic
Cage:	Bronze
Integral Strainer:	Stainless steel
Diaphragm:	Reinforced EPDM
Valve Disc:	Elastomer

## Pressure – Temperature

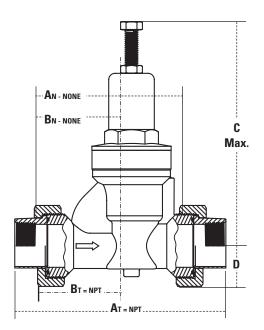
Temperature Range: 33°F – 180°F (0.5°C – 82°C) Maximum Working Pressure: 300psi (21 bar) Adjustable Reduced Pressure Range: 25 – 75psi (172 – 517kPa) Standard Reduced Pressure Setting: 50psi (345kPa)

# Standards

Meets requirements of ASSE Standard 1003; (ANSI A112.26.2); CSA Standard B356; and listed by IAPMO and City of Los Angeles.



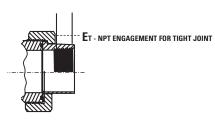
## **Dimensions – Weights**





Capacity

#### kPa psi 0 0 34 5 2" (50mm) 69 10 1 1/2" (40mm) 1<sup>1</sup>/4" (32mm) 20 30 40 50 80 90 10 60 70 100 110 gpm 38 76 114 152 190 228 266 304 342 380 418 lpm Flow



# Size: 1½" - 2" (32 - 50mm)

SIZE	E (DN) DIMENSIONS V														WEIG	3HTS					
		AT		Aτ		A	AN		Вт		BN		C		D		Ετ		G		
in.	mm	in.	mm	in.	mm	in.	mm	in.	тт	in.	тт	in.	тт	in	тт	in.	тт	lbs.	kg		
11/4	32	83/8	213	5 <sup>13</sup> /16	148	43/8	111	31/16	78	87/8	225	17/16	36	<b>1</b> ½16	27	31⁄4	82	7.5	3.4		
1½	40	<b>8</b> <sup>3</sup> / <sub>8</sub>	213	5 <sup>13</sup> /16	148	4%16	115	31⁄4	83	81/8	225	15%	41	<b>1</b> <sup>1</sup> / <sub>16</sub>	27	31⁄4	82	9	4.0		
2	50	9	228	63%	162	5	126	3 <sup>11</sup> / <sub>16</sub>	93	81/8	225	11%	47	11/16	27	<b>3</b> <sup>11</sup> /16	93	10	4.5		



A Watts Water Technologies Company

USA: 4381 N. Brawley • Ste. 102 • Fresno, CA • 93722 • Tel. (559) 441-5300 • Fax: (559) 441-5301 • www.FEBCOonline.com Canada: 5435 North Service Rd. • Burlington, ONT. • L7L 5H7 • Tel. (905) 332-4090 • Fax: (905) 332-7068 • www.FEBCOonline.ca

SO 9001-2000